

 \mathfrak{MAS} FINANCIAL SERVICES LIMITED

MFSL/SEC/EQ/2023/91

November 01, 2023

To, The Manager, **BSE Limited** Phiroze Jeejeebhoy Towers Dalal Street Mumbai – 400001

To, General Manager **National Stock Exchange of India Limited** Exchange Plaza Plot No. C/1, G Block Bandra-Kurla Complex Bandra (East) Mumbai – 400051

Scrip Code: 540749, 947381

Trading Symbol: MASFIN

Dear Sir,

Sub.: Investor Presentation for the quarter & half year ended on September 30, 2023

Please find enclosed herewith Investor Presentation for the quarter & half year ended on September 30, 2023.

Thanking you,

Yours faithfully, For, 細念 Financial Services Limited

Riddhi Bhaveshbhai Bhayani Company Secretary and Chief Compliance Officer ACS No.: 41206

Encl.: As above

\$\$\lambda\$ + 91(O) 079 4110 6500 / 079 3001 6500
 \$\$\vert\$ + 91(O) 079 4110 6597,+ 91 (O) 079 4110 6561
 \$\$\vert\$ www.mas.co.in
 \$\$\vert\$ mfsl@mas.co.in







INVESTOR PRESENTATION – Q2FY24



Disclaimer

This presentation has been prepared by and is the sole responsibility of #AS Financial Services Limited (together with its subsidiary #AS Rural Housing & Mortgage Finance Limited). By accessing this presentation, you are agreeing to be bound by the trailing restrictions.

This presentation does not constitute or form part of any offer or invitation or inducement to sell or issue, or any solicitation of any offer or recommendation to purchase or subscribe for, any securities of the Company, nor shall it or any part of it or the fact of its distribution form the basis of, or be relied on in connection with, any contractor commitment therefore. In particular, this presentation is not intended to be a prospectus or offer document under the applicable laws of any jurisdiction, including India. No representation or warranty, express or implied, is made as to, and no reliance should be placed on, the fairness, accuracy, completeness or correctness of the information or opinions contained in this presentation. Such information and opinions are in all events not current after the date of this presentation. There is no obligation to update, modify or amend this communication or to otherwise notify the recipient if information, opinion, projection, forecast or estimate set forth herein, changes or subsequently becomes inaccurate.

Certain statements contained in this presentation that are not statements of historical fact constitute "forward-looking statements." You can generally identify forward-looking statements by terminology such as "aim", "anticipate", "believe", "continue", "could", "estimate", "expect", "intend", "may", "objective", "goal", "plan", "potential", "project", "pursue", "shall", "should", "will", "would", or other words or phrases of similar import. These forward-looking statements involve known and unknown risks, uncertainties, assumptions and other factors that may cause the Company's actual results, performance or achievements expressed or implied by such forward-looking statements or other projections. Important factors that could cause actual results, performance or achievements to differ materially include, among other: (a) material changes in the regulation governing our businesses; (b) the Company's inability to comply with the capital adequacy norms prescribed by the RBI; (c) decrease in the value of the Company's collateral or delays in enforcing the Company's collateral upon default by borrowers on their obligations to the Company; (d) the Company's inability to control the level of NPAs in the Company's portfolio effectively; (e) certain failures, including internal or external fraud, operational errors, systems malfunctions, or cyber security incidents; (f) volatility in interest rates and other market conditions; and (g) any adverse changes to the Indian economy.

This presentation is for general information purposes only, without regard to any specific objectives, financial situations or informational needs of any particular person. The Company may alter, modify or otherwise change in any manner the content of this presentation, without obligation to notify any person of such change or changes.

There is a possibility of the financial results and the additional disclosures to be updated, modified or amended because of adjustments which may be required to be made on account of introduction of new standards or its interpretation, receipt of guidelines or circulars from regulatory bodies and/ or Reserve Bank of India and/or changes because of exercising any available exemptions.

Note on change in accounting policy for income recognition on direct assignment transaction:

During the quarter ended 31st March 2023 the Company is directed by Reserve Bank of India to book the gain on assignment transaction upfront in the statement of profit and loss in accordance with Ind AS 109 instead of amortising it over the period of the underlying residual tenure of the assigned loan portfolio as practiced by the Company, by exercising their judgement under para 19 of Ind AS 1 for better transparency as per the Company's view.

The new accounting policy has been implemented retrospectively and being presented from the beginning of the earliest period i.e. 1 April 2021.

Table of Contents



MAS at a Glance

MAS Financial Services was established in 1995 with an objective: "To address the financial needs of the underserved segments of the country"

25+ Years of Endeavours **₹90,462** Mn 171 7 Standalone AUM States and NCR of Delhi Branches 7,60,000+ 11,400+ 163 **NBFCs Partnership Customer locations** Active Loan accounts **Sourcing Intermediaries** 256 408





Two-Wheeler



Diversified Product Portfolio





Micro Enterprise Loans

SME Loans



Two-Wheeler Loans

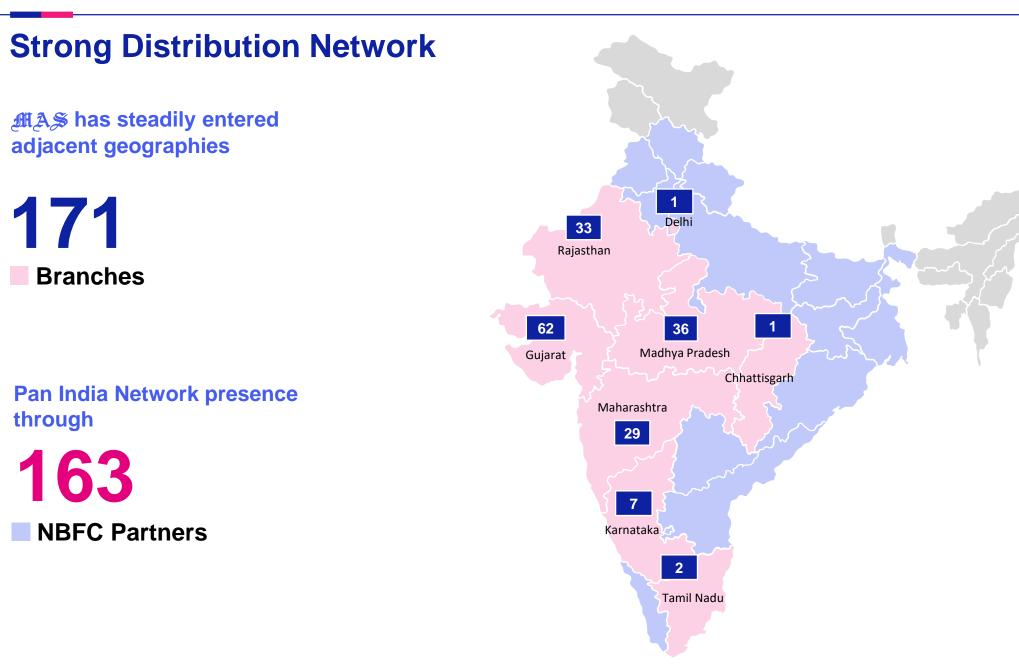


Commercial Vehicle Loans



Salaried Personal Loans

紙え多 Financial Services Limited



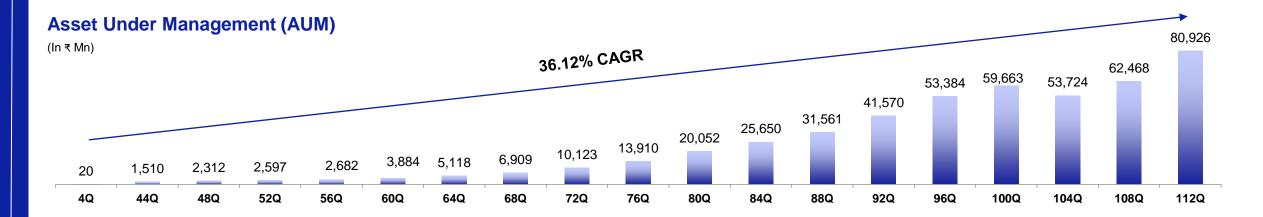
5

GROWTH

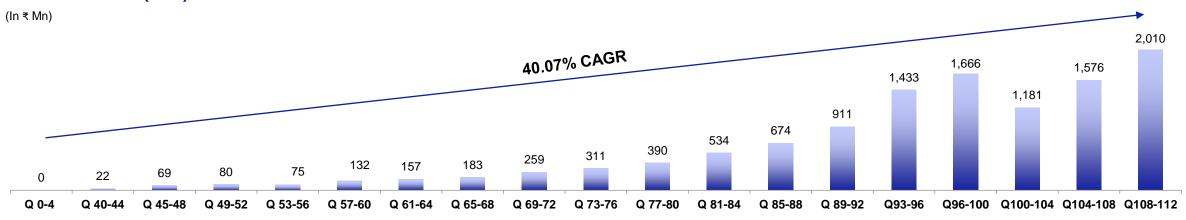
Belief & Philosophy

CONSISTENTLY AND STEADILY IS THE FASTEST WAY TO REACH WHERE YOU WANT TO

Journey of 112 Quarters



Profit After Tax (PAT)



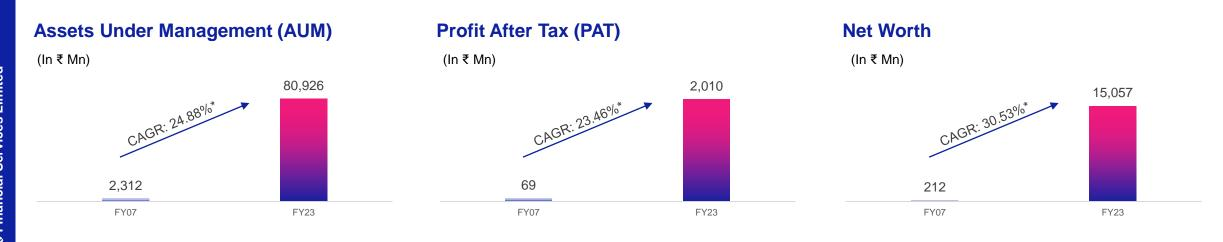
Figures up to March 17 is as per I-GAAP and from thereon it is IND-AS

紙良多 Financial Services Limited

Growing Consistently and Steadily - Our Growth Journey of Last 16 Years Since Our First Capital Raise...

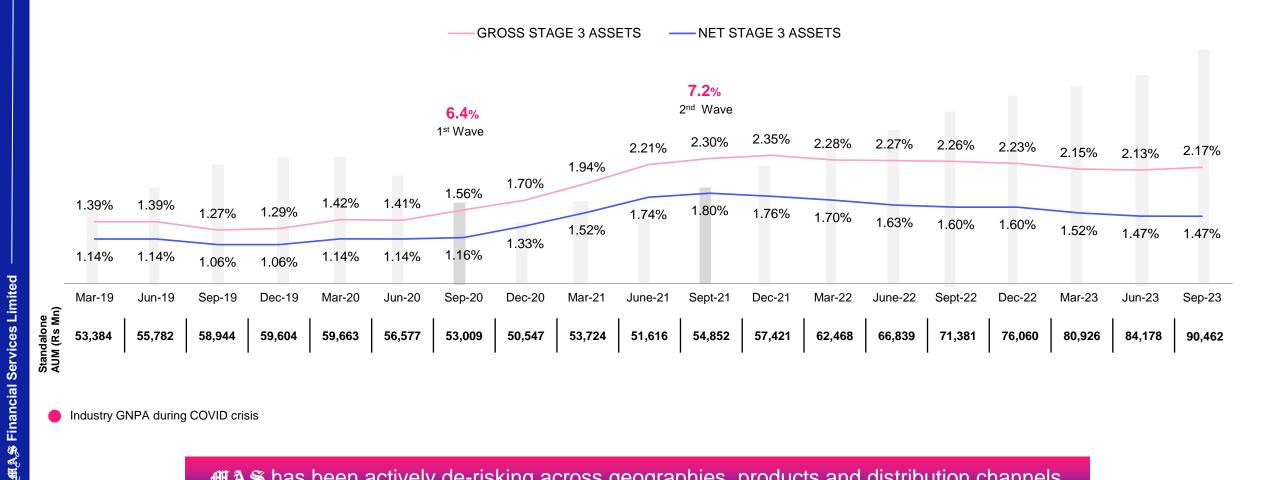
Despite various micro and macro headwinds including demonetisation, GST, NBFC liquidity crisis, and COVID, ALAS has displayed resilience and has delivered robust and sustainable growth Track record of high-quality portfolio with Net Stage 3 Assets **below 2%** over the period Maintained healthy return on assets and equity of around: ROA: 2.75% - 3.00% ROE: 15% - 18%

Growth journey was fuelled predominantly from internal accruals



Best-in-Class Asset Quality Across Cycles and Resilience Through Systematic Shocks

Catalyst in growth of entrepreneurs, not creating just borrowers



MAS has been actively de-risking across geographies, products and distribution channels.

Strong Fundamentals

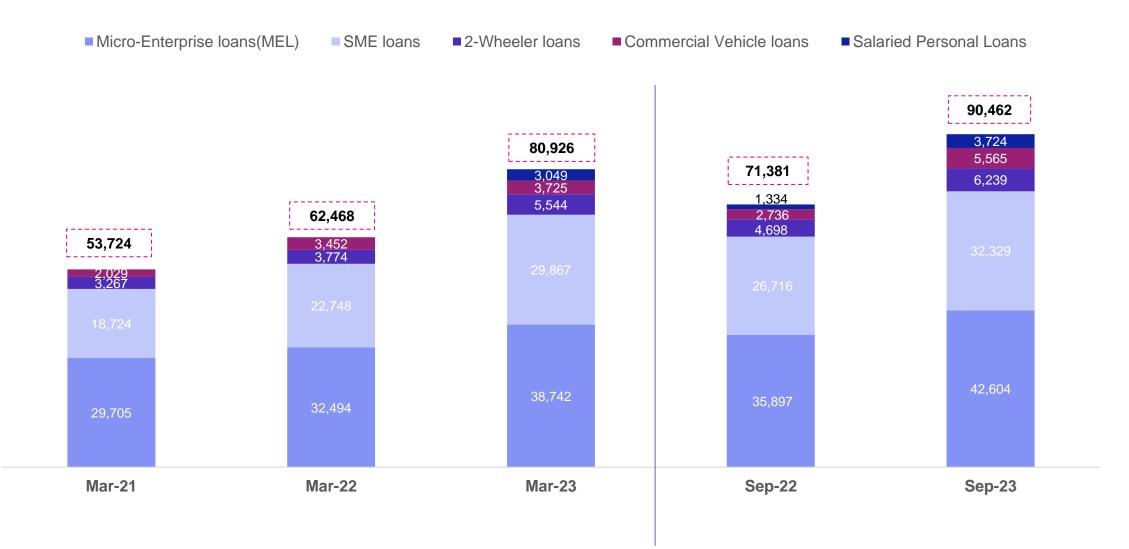
Diversified Product Offerings Presenting Significant Growth Opportunities

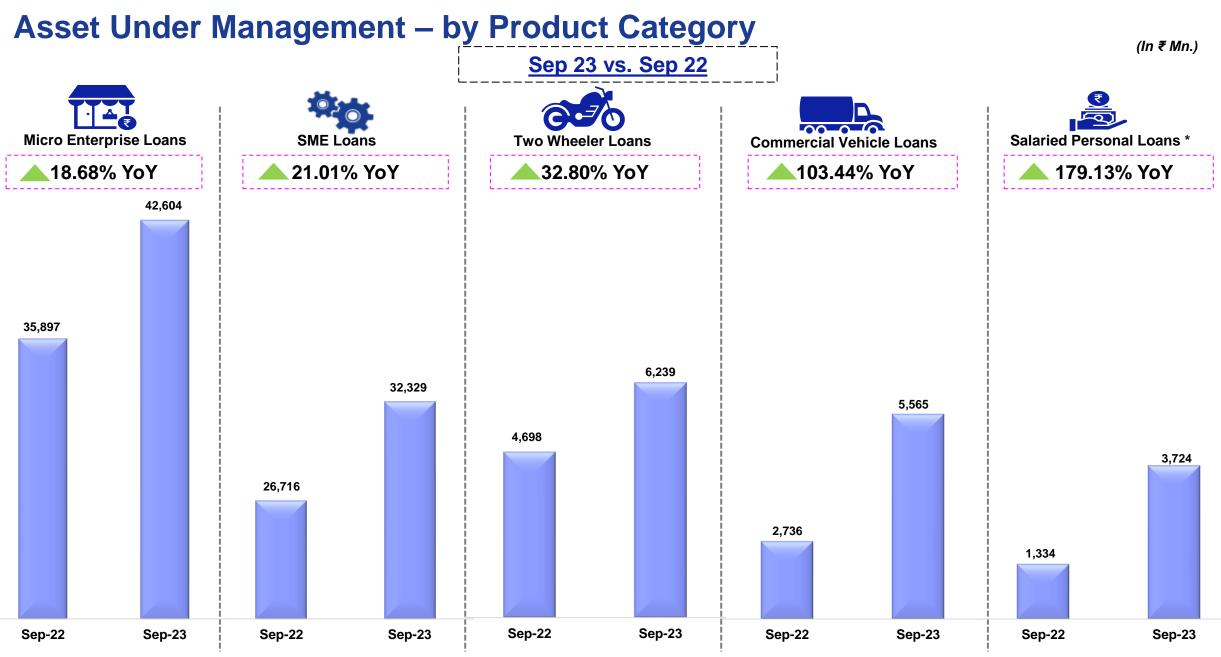
MAS focuses on serving the underserved credit needs of mid and low-income group segments



11

Asset Under Management – by Product Category





*New Product Segment

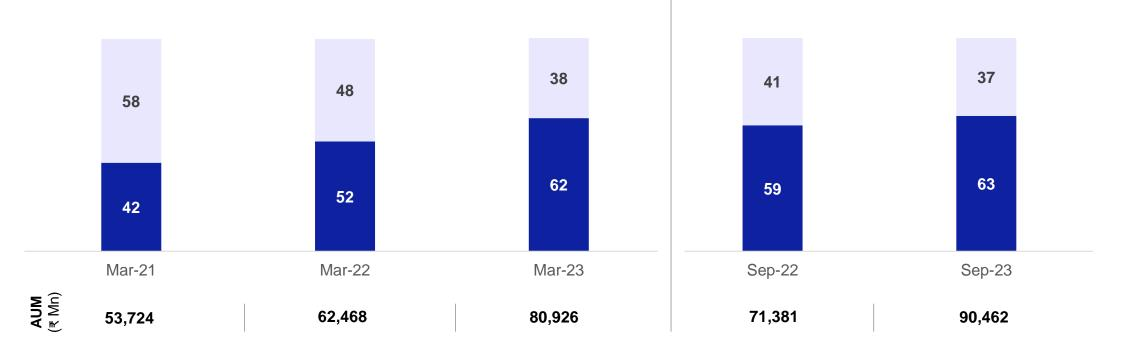
A S H

Financial Services Limited

Asset Under Management – Distribution Channel Wise

Increasing share of Direct Retail Distribution

(%)



Retail Asset Channel

Direct Retail Distribution

Leveraging Technology

MAS is integrating technology across all verticals of its operations

Collaboration with 25+ APIs, enabling authentic data sourcing

Origination

- Centralised onboarding and OTP
 based authentication
- Seamless application management with document upload
- Preliminary eligibility check

Decisioning

- Pre-set rule engines to determine credit worthiness
- EKYC, Bureau checks via integrated APIs
- Income analysis via tax and bank statements

Operations

- Remote and paperless documentation (e-sign/ e-stamp APIs)
- Customer engagement via Whatsapp, SMS and emails

Disbursement & Collection

- 100% cashless disbursement
- 100% cashless collection via ENACH, BillDesk, PayTM and Bharatpe tieups





。 行 ()



Outcomes



Significant TAT reduction in SME & Housing products where the borrowers are mainly from formal segment



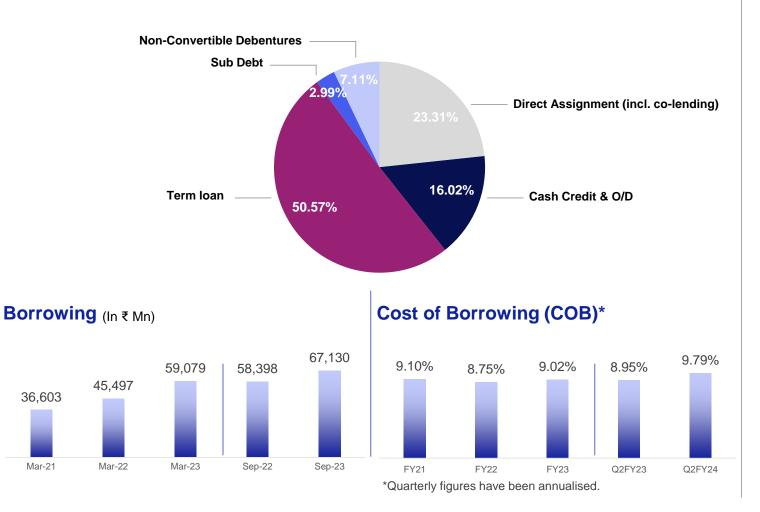
Improvement in opex cost



Authenticated data sourcing enabling better & faster credit assessment

Strong Liability Management

Sources of fund as on September 30, 2023 (%)



The composition of our liability mix ensures healthy ALM and well diversified resource mix. The cashflow in all the cumulative buckets is positive.

Capital adequacy ratio, as on 30thSeptember 2023 is 25.17% against regulatory norms of 15%. Tier-I capital is 21.17% as against requirement of 10%. Tier-II capital is just 4.00% which may potentially increase from time to time depending on the requirement and also as a source of structural liquidity to strengthen ALM.

The total Cash credit limit available to the Company is ₹17.65 Bn. spread across 14 banks. The utilisation level is maintained at 65% -70% of the total Cash Credit Facility, ensuring sufficient liquidity on hand. The Company continues to demonstrate its capability of efficient liability management

Around 85% of the portfolio is MSME loans which gualifies as Priority Sector Lending. The Company aims to maintain around 20%-25% of AUM as off book through **Direct assignment and Co**lending transactions. It is with matching door to door maturity and without recourse to the Company. This further strengthens the liability management. The Direct Assignment and co-lending sanction on hand is around ₹12.20 Bn.

The company raises term loan with average tenor of 3 to 5 years, which helps in strengthening the ALM. The term loan sanction on hand is around ₹5.5 Bn.

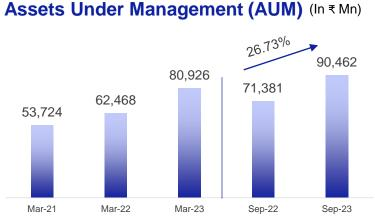
Leverage Ratio on balance sheet works out to be 4.12 times and going forward plan is to maintain the leverage at optimum level.

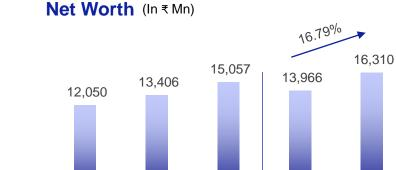


.....

Key Highlights – Q2 FY24

Asset Under Management (AUM)	Profit After Tax (PAT)	Return on Avg. Net Worth*	
₹90,462 м п 26.73%↑ (Sep-22: ₹71,381 Мп)	₹600 Mn 23.10%↑ (Q2 FY23: ₹488 Mn)	16.11 %	
		Return on Avg. Balance Sheet Assets*	
Net Interest Income (NII)	Cost of Borrowing* (COB)	2.93%	
₹1,520 Mn 28.04% ↑ (Q2 FY23: ₹1,187 Mn)	9.79% 84bps (Q2 FY23: 8.95%)	Return on Avg. AUM* 2.75%	
Operating Expense Ratio (OER) *2.22%19bps↓ (Q2 FY23: 2.41%)	Capitalisation 25.17% 21.17% 4.00% Tier-I CRAR Tier-II CRAR	Assigned to Banks/FIS 22% of AUM	

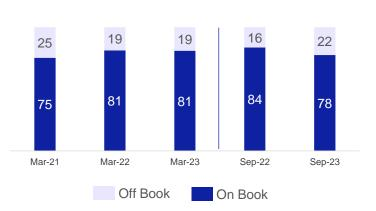




Mar-22

Mar-21

On & Off Book AUM (%)



Return on Avg. Aum (RoAUM)*

2.82% 2.80% 15.25% 2.75% 2.71% 13.64% 11.86% 2.08% FY21 FY22 FY23 Q2 FY23 Q2 FY24 FY21 FY22

Return on Avg. Net Worth (RoNW)**

Mar-23

FY23

Sep-22

15.09%

Q2FY23

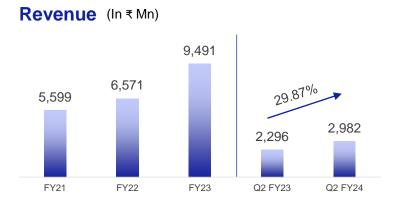
Sep-23

16.11%

Q2FY24

紙良多 Financial Services Limited

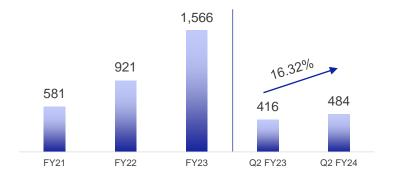
19



Net Interest Income (NII) (In ₹ Mn)

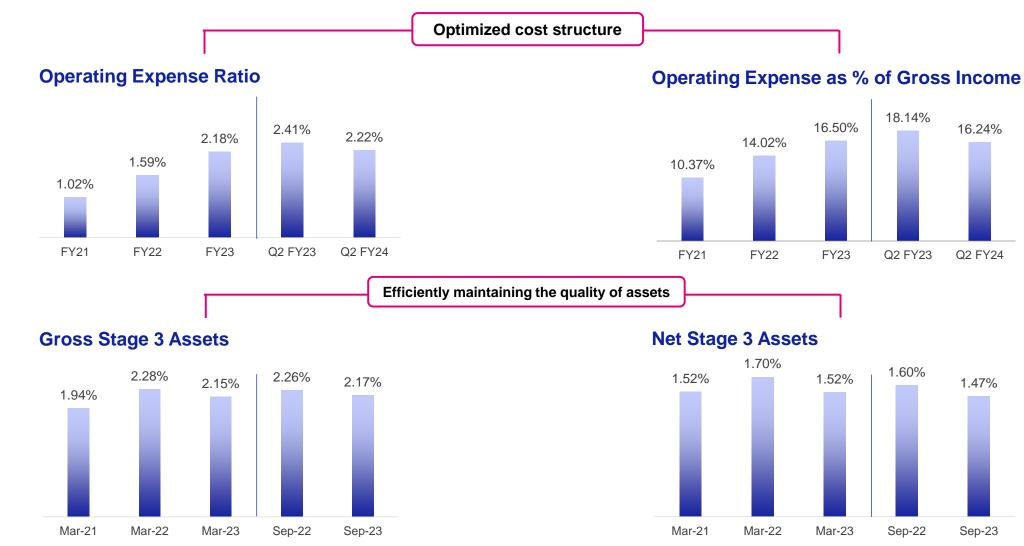


Operating Expense (In ₹ Mn)



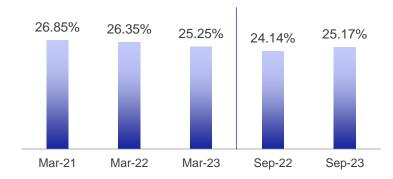
Profit After Tax (PAT) (In ₹ Mn)





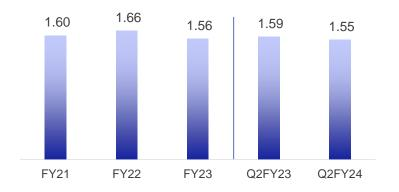


Capital Adequacy Ratio



Healthy Coverage

Interest Coverage Ratio



Asset Under Management – Credit Quality

■ 1 – 30 DPD ■ 31 – 60 DPD ■ 61 – 90 DPD ■ 91 –120 DPD ■ > 120 DPD



Credit Quality

(In ₹ Mn.)

Sep-23 Particulars		Sep-22		Particulars	Sep-23	Sep-22	
	AUM	Provision	AUM	Provision	Gross Stage 1 And Stage 2 Assets As % Of On Book Assets	97.78%	97.81%
Stage 1	67,714.71	191.68	57,619.18	188.74			
Stage 2	891.82	125.31	721.20	69.50	Stage 1 & Stage 2 Assets (Standard Assets) Provisioning	0.46%	0.44%
Stage 3	1,555.44	639.86	1,307.78	471.08	Gross Stage 3 Assets As % Of On Book Assets	2.22%	2.19%
TOTAL ON BOOK	70,161.98	956.84	59,648.16	729.32	Stage 3 Assets Provisioning	41.14%	36.02%
	·		•		Net Stage 3 Assets As % Of On Book Assets	1.30%	1.40%
Assigned Portfolio	20,299.95	N/A	11,732.95	N/A Gross Stage 3 As % Of AUM		2.17%	2.26%
TOTAL AUM	90,461.93		71,381.11		Net Stage 3 As % Of AUM	1.47%	1.60%

Notes:

(1) Stage 3 (>90 DPD Assets) on Assigned portfolio is ₹ 411.73 Mn. on 30th September 2023 and ₹ 306.70 Mn. on 30th September 2022 which has been taken into consideration while calculating Stage 3 As % Of AUM.

(2) The management & macroeconomic overlay as on 30th September 2023 is ₹ 187.92 Mn. (Not netted off with gross assets in various stages) with which total provision amounts to around ₹ 1144.76 Mn.

(3) The restructured book outstanding as on 30th September 2023 was ₹ 57.12 Mn. which is 0.06% of the AUM.

Financial Statement: FY21 to H1FY24

(In ₹ Mn.)

PROFIT & LOSS STATEMENT				
Particulars	FY 2021	FY 2022	FY2023	H1FY24
Total Revenue	5,599	6,571	9,491	5,782
Expenses	4,010	4,458	6,844	4,224
Finance costs	2,645	3,195	4,748	2,889
Operating expense	581	921	1,566	911
Provisions and loan losses	784	341	530	424
Profit Before Tax	1,590	2,113	2,647	1,558
Profit After Tax	1,181	1,576	2,010	1,172
Other comprehensive income	75	(76)	(195)	73
Total Comprehensive Income	1,256	1,500	1,815	1,246

BALANCESHEET STATEMENT					
Particulars		Mar-21	Mar-22	Mar-23	Sep-23
	ASSETS				
Financial assets		50,869	59,763	75,724	84,451
Loans		38,051	45,538	59,102	64,079
Other financial assets		12,818	14,225	16,623	20,372
Non-financial assets		798	879	1,041	1,171
Total Assets		51,667	60,642	76,765	85,621

LIABILITIES				
Financial liabilities	39,339	47,052	61,567	69,136
Debt securities (incl. Subordinate Debt)	3,741	4,993	8,800	8,690
Borrowings (excl. Debt Securities)	29,198	37,327	49,576	57,614
Other financial liabilities	6,401	4,733	3,191	2,833
Non-financial liabilities	278	184	141	175
Total Liabilities	39,617	47,236	61,708	69,311
EQUITY				
Equity share capital	547	547	547	547
Other equity	11,503	12,859	14,511	15,764
Total equity	12,050	13,406	15,057	16,310
Total Liabilities and Equity	51,667	60,642	76,765	85,621

MAS Rural Housing &Mortgage Finance Limited(MRHMFL) Subsidiary

About MRHMFL



MAS is targeting affordable housing finance segment through its subsidiary

AS Rural Housing & Mortgage Finance Limited ("ATAS Housing" or MRHMFL) is a non-deposit taking , NHB registered, housing finance institution. It was incorporated in FY 2008 and headquartered in Ahmedabad, Gujarat MRHMFL provides loans for purchase of new and old houses, construction of houses on owned plots, home improvement loans and loans for purchase and construction of commercial property. It also extend loans to developers for construction of affordable housing projects MRHMFL provides housing loans in rural and semi-urban areas of Gujarat, Maharashtra, Rajasthan and Madhya Pradesh With its continued focus on the rural and semi-urban segments, the Company has 77 branches and have sourcing arrangements with 91 intermediaries – typically project developers and property agents



. **₹5,009** Mn

Customer

Target

Primarily salaried and selfemployed individuals and loans to developers for construction of affordable housing project Average Ticket Size ₹8,29,177

Tenure

Tenure up to 300 months for residential and 144 months for commercial loans



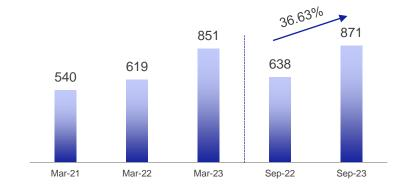
Assets Under Management (AUM) (In ₹ Mn)



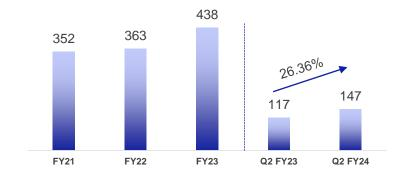
Borrowing (In ₹ Mn)



Net Worth (In ₹ Mn)



Revenue (In ₹ Mn)

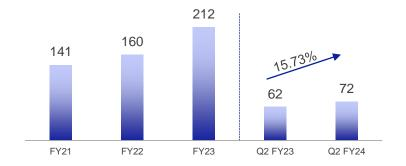




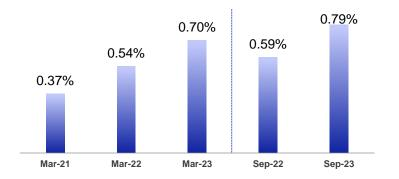
Profit After Tax (PAT) (In ₹ Mn)



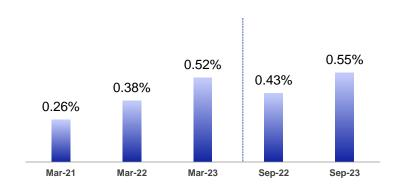
Net Interest Income (NII) (In ₹ Mn)



Gross Stage 3 Assets



Net Stage 3 Assets

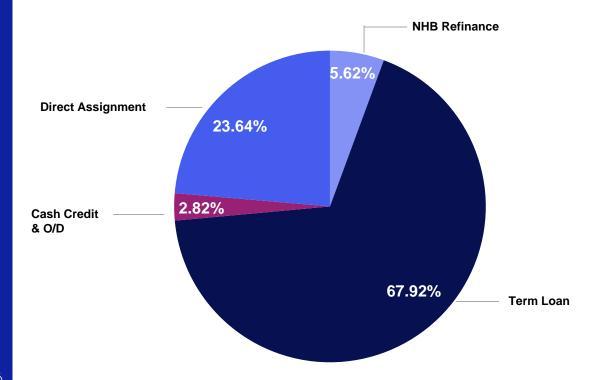


Liability Management



Sources of Fund

as on 30th September 2023 (%)



The composition of our liability mix ensures healthy ALM and well diverse resource mix. The cashflow in all the cumulative buckets is positive.

Capital adequacy ratio, as on 30th September 2023 is 35.24% against regulatory norms of 15%. Tier I capital is 26.24%. Tier II capital is 9.00%. The Company continues to demonstrate its capability of efficient liability management.

Around 65% of the on-book portfolio qualifies as priority sector lending for banks as on lending to HFCs. We keep on raising term loans from banks for both priority sector and Nonpriority sector lending with an average maturity of 5 -7 years.

The Company keeps on **availing refinance from NHB which is currently 5.62% of its total borrowing mix.** This helps it to raise matching tenure loans at very competitive rates. The Company is working hard to enhance NHB refinance share in its total liability management. The total Cash credit limit available to the Company is ₹120 Mn. The Company utilises the fund as per the requirement, ensuring sufficient liquidity on hand.

100% of the housing loan portfolio qualifies as priority sector lending for banks if the same is assigned to banks. Increase in direct assignment of portfolio over a period of time will enable efficient ALM and will bring about capital efficiency.

Credit Quality



(In ₹ Mn.)

Particulars	Sep-2	3	Sep-22		
	AUM		AUM	Provision	
Stage 1	3,716.44	3.40	2,762.95	2.81	
Stage 2	213.29	11.39	168.08	9.56	
Stage 3	34.34	12.08	21.17	6.30	
TOTAL ON BOOK	3,964.07	26.87	2,952.20	18.67	
Assigned Portfolio	1,044.66	N/A	847.09	N/A	
TOTAL AUM	5,008.73		3,799.30		

Particulars	Sep-23	Sep-22
Stage 1 And Stage 2 Assets As % Of On Book Assets	99.13%	99.28%
Stage 1 And Stage 2 Assets (Standard Assets) Provisioning	0.38%	0.42%
Stage 3 As % Of On Book Assets	0.87%	0.72%
Stage 3 Assets Provisioning	35.17%	29.75%
Net Stage 3 As % Of On Book Assets	0.56%	0.43%
Stage 3 As % Of AUM	0.79%	0.59%
Net Stage 3 As % Of AUM	0.55%	0.43%

Notes:


(1) Stage 3 (>90 DPD Assets) on Assigned portfolio is ₹ 5.41 Mn. on 30thSeptember 2023 and ₹ 1.33 Mn. on 30th September 2022 which has been taken into consideration while calculating Stage 3 As % Of AUM.

(2) The management & macroeconomic overlay as on 30th September 2023 is ₹ 29.95 Mn. (Not netted off with gross assets in various stages) with which total provision amounts to around ₹ 56.82 Mn.

(3) The restructured book outstanding as on 30th September 2023 was ₹ 15.75 Mn. which is 0.31% of the AUM.

FOCUS ON ENVIRONMENT, SOCIAL, & GOVERNANCE (ESG)





Environmental Stewardship

The management of \mathfrak{MAS} Financial Services Limited (\mathfrak{MAS}) believes in Environmentally Conscious approach for all business & operational activities.



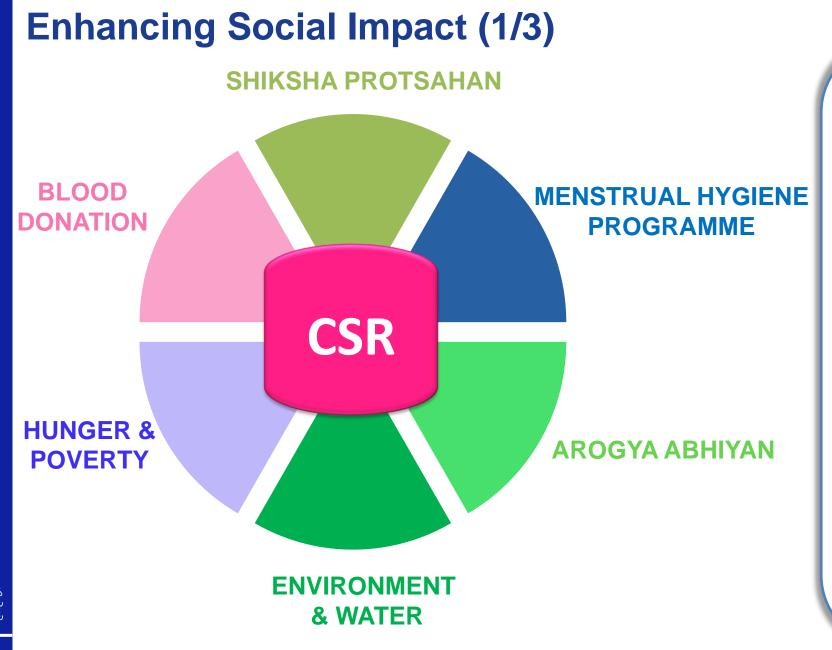
AS endeavours to create awareness amongst all the stakeholders on the importance of environment conservation & protection. The company also encourages promotion of eco-friendly products across all value chains.



Committed to optimize electricity / energy & water resources to reduce carbon and water footprints and minimize waste at all physical locations of the business. Also, strive to adopt renewable sources of energy wherever possible.



The company has formed ESG committee to implement and monitor all activities related to Environment, Social, and Governance aspects.



"Caring for communities is a way of life"

- ✓ AS Financial Services Ltd strongly believes in giving back to society and has always been actively involved in various Corporate Social Responsibility activities.
- Focussed on long term projects of Promoting Education, Sanitisation, Health, Environment & Welfare to ensure overall well-being.
- CSR committee comprising of one Executive Director and two Independent Directors of the Company.
- ✓ More information on CSR projects and policy at <u>www.mas.co.in</u>

Enhancing Social Impact (2/3)

SHIKSHA

PROTSAHAN

The Company has identified various bright students from more than 30 schools who wish to pursue higher studies but are not financially sound. Apart from sponsoring fees the company also support them by providing school bags, stationeries, uniforms and school shoes etc.

The company supported many schools (located at the outskirts of Ahmedabad and Gandhinagar) by providing basic infrastructure facilities like fans, lights, benches in classrooms, and construction of sheds etc.

The Company identified schools that were not getting fresh drinking water and has installed RO Plants in various schools.

By such activities, company contributed to better facilities for the studies for more than 10,000 students.

AROGYA

ABHIYAN

Amid the COVID - 19 crises, the company organized a Blood Donation Camp in collaboration with local Police Station and Indian Red Cross Society. The camp was organized specially for children sufferina from Thalassemia. Employees and business associates of the company participated very enthusiastically in this noble event by volunteering in great numbers to donate blood, thus making the event worthwhile.

Apart from that, the Company provided financial assistance for elderly care to old age homes.

MENSTRUAL HYGIENE PROGRAMME

The Company's aim is to increase awareness among the rural population by providing required information and educating females the importance of adopting healthy sanitation practices.

The Company has team of Female Staff who visits these villages and distribute sanitary napkins at various locations and educate them that Menstrual Hygiene is not just useful, it's necessary.

HONOURING THE VALIANT SOLDIERS

The company has donated Ultrasound Machines at the Indian Army - Military Hospital, Ahmedabad which facilitate better in house medical examination of the military staff and their family members.

The company plans to contribute towards modification of modular operation theatre at Military Hospital, Ahmedabad.

Further, the company plans to continuously contribute towards war widow's welfare in various aspects including quality education for their children, employment opportunities, and medical insurance etc.

錐良多 Financial Services Limited

Enhancing Social Impact (3/3)





Arogya Abhiyan

Shiksha Protsahan





Welfare of War Widows'

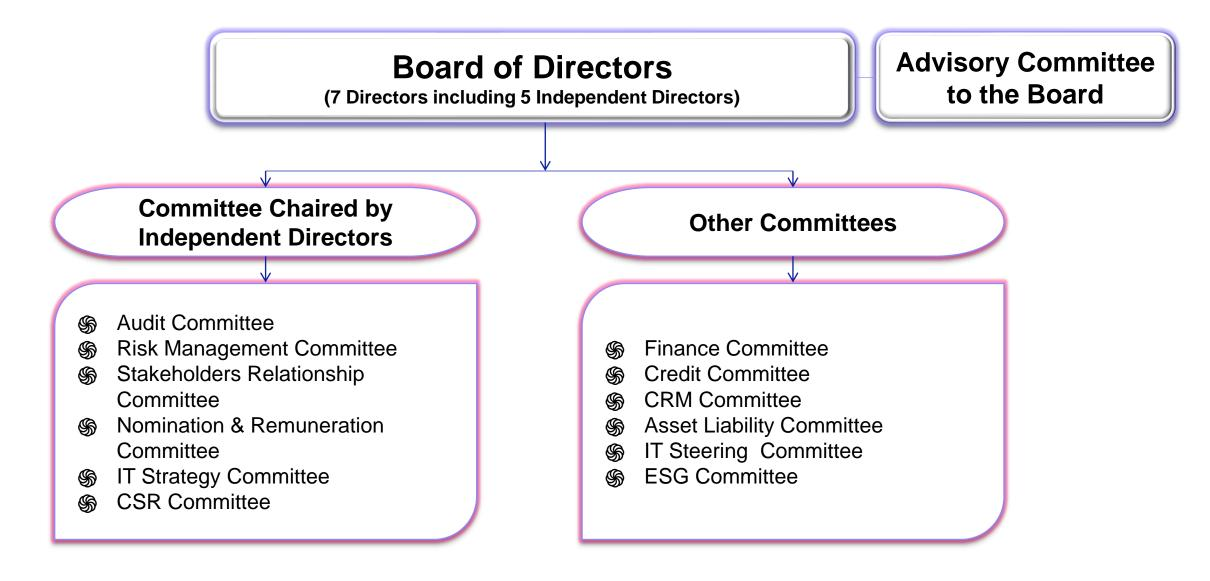
Blood Donation

36

Strict Governance Compliance

The management of MAS Financial Services Limited adheres to the highest standards of corporate governance and proactively ensure its application across business operations. Strict compliance with the regulations of SEBI, RBI and other regulators. Rich experienced Board of the Company comprising of 7 Directors including 5 Independent Directors. Board comprises of two Woman Directors (one Executive and one Independent). Regular monitoring & continuous upgradation of internal control system and risk management process. Also, maintaining periodic dialogue with statutory and internal auditors for compliance. Adequate processes, operational & IT mechanism to ensure all regulatory & tax compliances and safeguarding privacy and cybersecurity. Board approved policies on Corporate Governance, Data Privacy, Internal Code of Conduct, Risk Management & Nomination, POSH, and Related Party Transactions etc. are uploaded on the company's website at *www.mas.co.in*

Governance Framework



Understanding #AS





be one of the most efficient То distributors of financial services and create value on a very large scale.



To constantly endeavor, to attain excellence and create a very wide Financial distribution network and to be catalyst; in providing the most efficient financial services which we term as financial inclusion.



"We have miles to go & Promises to keep....." "Together we can and we will"

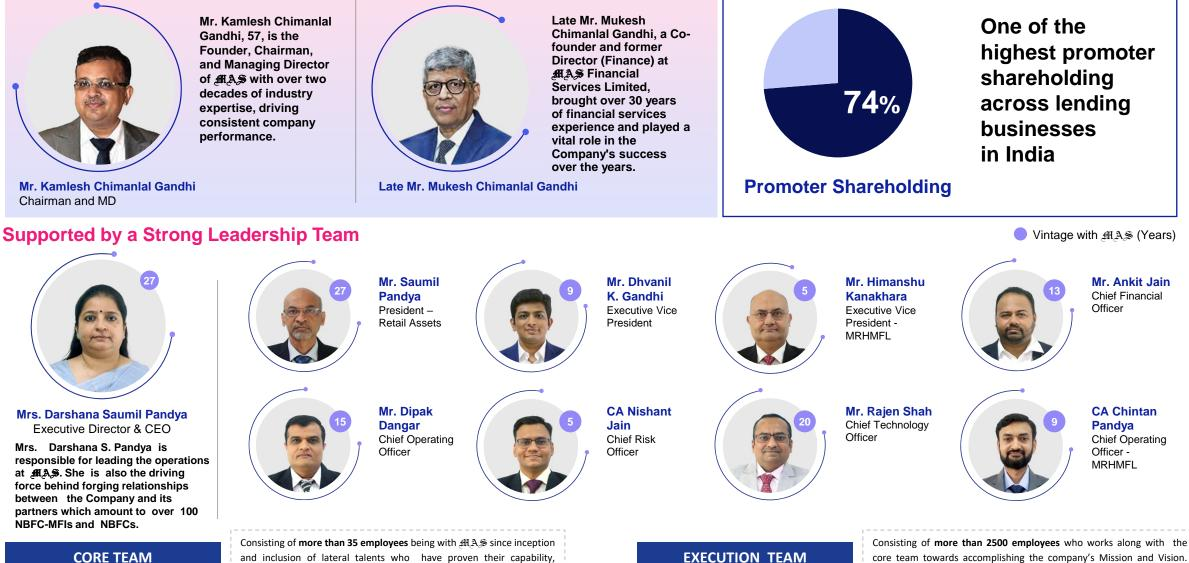
OPERATIONAL EXCELLENCE LIABILITY MANAGEMENT **Key Enablers:** ✓ Self Propelling Business Model – Capital requirement Focusing on extending credit where it is due \checkmark met predominantly from internal accruals 03 **HR Policy** \checkmark ✓ Healthy ALM **Being a Learning Organization** \checkmark ✓ Right mix of resources ✓ Planning and maintaining Cost Efficiency 02 **ASSET CREATION** Dictum: Credit Where It Is Due Product Mix 01 Adding Value ✓ Unique Distribution Model

 \checkmark \checkmark

 \checkmark

Visionary Leadership

Experienced Promoters



dedication and loyalty.

425+ employees have vintage of 5 years+ at #1A\$

Governance by an Independent Board; Guidance from Industry Leaders



Mr. Bala Bhaskaran Independent Director

2 decades in finance and consulting; IIT Madras, IIM Bangalore, CFA



Mr. Chetan Ramniklal Shah Independent Director 3 decades in financial services; CA, LLB, ex Natpur Cooperative Bank



Mr. Umesh Rajanikant Shah Independent Director 3 decades in finance, audit, tax; CA

Corporate Advisory Committee



Dr. Rajiv Kumar Former Vice Chairman of Niti Aayog, Former Independent director on RBI and SBI Boards



Mr. TT Srinivasaraghavan Retd. MD of Sundaram Finance, Chairman Emeritus of FIDC



Mr. Narayanan Sadanandan Independent Director

3 decades in Retail, MSME and international banking; currently CM Advisor at SBI Caps and ex MD CEO of SBI Pension Funds



Mrs. Daksha Niranjan Shah Independent Director

3 decades with financial services, textiles and chemical cos; IIM Ahmedabad and Economic Institute in Colorado, USA



Secretary General, CCA and CEO of the Association of Small Finance Banks of India, Former RBI Executive Director, nominee on 3 PSU Banks' Boards

Robust Risk Management

Portfolio & Asset Quality

- ALAS has well diversified products portfolio and wide geographical presence (through direct presence & NBFC partners) ensuring robust business framework and minimising risk.
- The Company will continue to expand in existing as well newer geographies gradually in which the growth of direct distribution will be higher.
- The Company will continue to focus on quality of the portfolio in terms of net stage 3 assets and target it to maintain below ~2%.

Policies

- AS has comprehensive policies framework for all the critical functions which serves as a guiding principles for efficient risk management.
- The Company has implemented various policies such as Credit, HR, Investment, IT, Liability Management, and Corporate Governance.
- The Company will strengthen its policies and control framework to monitor and manage the risks arising from business operations, compliances and regulations.

Process

- ALAS endeavours to have processes to follow the laid down core policies.
- The Company will continue to focus on remaining a process & purpose driven organisation.





Robust Credit Assessment

MAS aims to give credit where it is due with the dictum of adherence and adaptability

Comprehensive Credit Assessment



Credit Assessment Process Overview by Product



Business loans require assessment of business viability, cash flow, and profitability



Salaried loans disbursed to individuals with approved company employment



For Asset backed loans, mortgage/hypothecation with insurance



Guarantor/ co applicants requirements basis applicants

Unique and Robust Distribution Network Through NBFC Partners

Aim & Our Understanding

Efficient last mile delivery of credit across its product range namely MEL, SME, 2 Wheeler and Commercial Vehicle Loans

Better quality of intermediation with advantage of adequate capital base along with better understanding of the operations and demography

Key Criteria for Starting Relationship

Promoters Evaluation

Product Alignment

Operational Excellence

Growth Strategy Financial Performance

Credit Assessment

Pre-Engagement Due Diligence

- Promoters' Domain Expertise
- Strategic alignment
- Range of Products
- On site system and **Operational Setup**

Transaction Level Due Diligence

- · Alignment of Credit screen for various products
- Creation of portfolio
- On site audit of the portfolio Hypothecated

Periodical Deep Diving

Value chain approach has proven to be the

because of proximity to the end borrowers

scalability of the relationships where the

operational cost and credit cost to be

considered. The partnership is with full

most potent one to solve informality

Revenue sharing model ensures

borne by the partner NBFCs is

Capital

Base

recourse to the partner

Continuous engagement in order to improve their Systems & Operations to ensure the quality of portfolio and compliance

Impact

MAS

- Widens its network while maintaining a relatively lower risk profile
- Establishes knowledge partnerships and increase its local market knowledge

Borrowers

Creates an all-round enabling situation of extending credit where it is due by extending credit with deep penetration and understanding

Track Record

- Started with 1 NBFC in 2008, currently having relationship with more than 150 such NBFCs having virtual presence Pan India.
- Have grown at a CAGR of around 30% in last five years across our product range with immaculate track record.

NBFCs

- Value addition in improving their systems and operations which helps in scalability and Sustainability of business
- · Gets vital liability support due to our understanding of the retail products

Eco-System

Catalyst in Efficient last mile delivery of credit

Going Forward

- Huge potential to grow along with these NBFCs partners across our product range for efficient last mile delivery of credit
- 360° view for scalability and sustainability of relationship in the form of :
- **Providing Liability Solution**
- Product Development & Strengthening their system and Operations
- Capital Advisory

血及多 Financial Services Limited

Sharpening the Learning Curve

Our proven track record of more than ₹22,000 cr cumulative disbursement through NBFC partners with total loss less than 0.50% over a decade across various tough periods assures our confidence on the distribution model.

Our Learning Curve is Further Strengthened by

Credit Assessment

Continuous strengthening of due diligence and audit process both pre and post disbursement. Further strengthening the field due diligence.

Constant Monitoring

Close indulgence with partner NBFCS both on the system as well as credit part. Additional diligence of financial accounting with necessary deep diving also to be the part of monitoring to preempt any irregularities.

Evaluation Matrix

Further strengthening the evaluation and the exposure matrix for all the NBFCs partners







Way Forward

Key Growth Strategies for Consistent Growth

Aim to grow AUM by 20% to 25% over the medium to long-term

Focus towards direct lending Share of business from direct

distribution will increase while NBFC partnerships business will contribute 70%-75% of total AUM over medium to long-term

Growth Drivers

Housing, SME and Wheels portfolio to be key growth drivers and their share in AUM will increase gradually which should result into more asset backed lending

Digitalisation

Digitalised operating process from origination till disbursement; partnered with 25+ APIs to source authentic data. Plans to integrate AI & BRE for better data analysis

Sustained Profitability Targeting ROA in the range of 2.75% to 3.00% and ROE in the range of 16% to 18%

Strong Risk Management

AS has diversified products and geographical presence. The Company will continue to focus on priority of quality of assets, profitability and growth





Enablers for Consistent Growth

Successful Track Record

- Successfully withstood multiple headwinds over the years
- Proven track record of more than 25 years with AUM CAGR of 36.12% and PAT CAGR of 40.07%.

Highly Capitalised

- Highly capitalised for future growth. Sufficient capital to continue the growth momentum
- Total Capital Adequacy of 25.17% with Tier I Capital Adequacy of 21.17% & Tier II Capital Adequacy of 4.00% as on 30th September 2023

Robust Liability Management

- Cash & bank balances of ~ ₹11,216 Mn. as on 30th September 2023
- Sufficient liquidity to cover opex and debt liabilities for at least next 12 months
- Positive across all cumulative ALM buckets



Diversified Products

- ALAS offers diversified products to cater to the varied needs of the customers
- Products include Micro Enterprise Loans, SME Loans, Two-Wheeler Loans, Commercial Vehicle Loans, and Salaried Personal Loans

Strong Distribution Network

- At A S has strong distribution network with 171 direct branches serving to more than 11,400+ customer locations
- The Company has Pan India presence through its partnership with 163 NBFCs

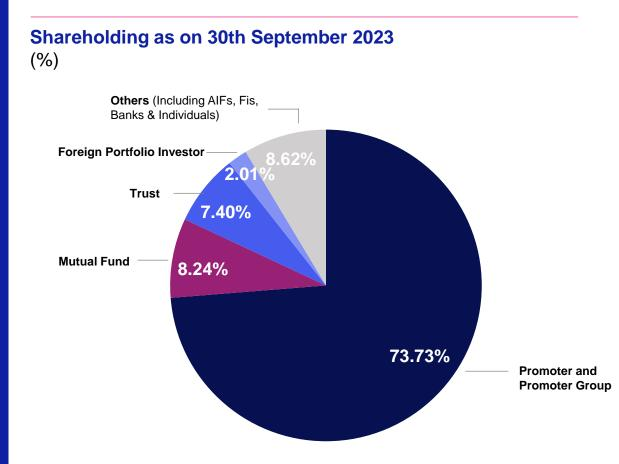
Strong Portfolio Quality

- Consistent track record of high-quality portfolio with Net Stage 3 Assets of 1.47% as on 30th September 2023
- Additionally, the Company carry management & macroeconomic overlay which is 0.27% of the on-book Assets

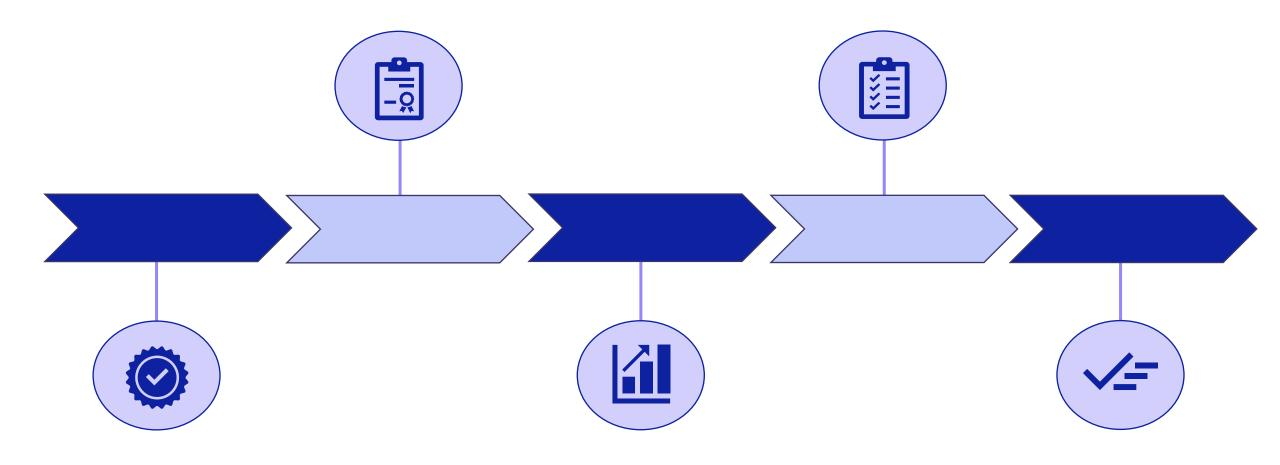


Shareholding Profile

Marquee Flls and Dlls Shareholders



Marquee Investors MOTILAL OSWAL AXIS MUTUAL FUND ALTERNATES **Bandhan** Mutual Fund LIC MUTUAL FUND **Schroders** BlackRock. UniSuper **Dimensional**



Events & Milestones

Majo	r Ev	ents & Milestones		Note: As per Calendar Year
1995		 ✓ On incorporation, commenced retail finance operations with Two-wheeler and Micro-Enterprise loans 	2016	 ✓ Bank loan rating was upgraded to 'IND A' with 'Stable outlook ✓ Raised subordinate debentures of ₹ 400 Mn
2006		 ✓ Received first round of capital infusion of ₹ 65 Mn. from Bellwether Micro Fund 	2017	 ✓ Motilal Oswal infused capital of ₹ 1,350 Mn. ✓ Raised fresh capital of ₹ 2,330 Mn. via IPO ✓ Listing of Equity Shares on BSE & NSE
2008		 ✓ Acquired 2nd & 3rd round of capital infusion worth ₹ 435 Mn. and ₹ 400 Mn. from FMO and ICICI Venture, respectively ✓ Floated the housing finance subsidiary 	2019	 ✓ AUM crossed ₹ 50 Bn. ✓ Bank loan rating upgraded to "Acuité AA-" with Stable outlook and Short-term rating assigned as Acuité A1+
2011	>	✓ Listing of NCDs on Bombay Stock Exchange	2020	✓ Completed 25th Year of Endeavours
2012		 ✓ Received the fourth round of capital infusion of ₹ 650 Mn. from DEG 	2021	 ✓ Inclusive Finance India Award 2020 – NBFC lending to Micro and Small Enterprises ✓ Raised ₹ 650 Mn. via market-linked NCDs (MLD)
2013		 ✓ Disbursement and AUM crossed ₹ 10 Bn. 	2022	 ASSOCHAM 8th MSMEs Excellence Awards March 2022 – Best MSME Lending of the Year New subsidiary: MASFIN Insurance Broking Private Limited
2014		 ✓ Sarva Capital purchased 50% CCPS held by FMO in secondary deal 	2023	 ✓ Great Place To Work Certified (Jan 2023 - Jan 2024) ✓ Net Profit for the Year crossed Rs 2 Bn.
2015	\mathbf{i}	 ✓ Raised Subordinate Debentures of ₹ 200 Mn. ✓ AUM crossed ₹ 20 Bn 		

53



無為多 Financial Services Limited

Registered Office

6, Ground Floor, Narayan Chambers, Ashram Road, Ahmedabad-380009 <u>www.mas.co.in</u>

Investor Contact

Mr. Ankit Jain Chief Financial Officer 079-41106682 ankit_jain@mas.co.in

Mr. Meet Chande Investor Relations Manager 079-41106551 meet_chande@mas.co.in

Best Wishes